

## PEA-M

R32 Large Capacity Ceiling Concealed Ducted System Power Inverter Heat Pump (Three Phase)



The **PEA-M** large capacity ducted system offers the ultimate in flexibility for larger scale heating and cooling applications. Our latest version works with even greater lengths of ductwork through a 200Pa fan setting making it ideal for warehouse, atria and large retail applications.

## **Key Features & Benefits:**

- Ultimate ductwork flexibility through 5 static pressure settings up to 200Pa
- Lower energy consumption through high efficiency indoor and outdoor units
- Easier system installation with 100m pipe run
- Utilises lower GWP R32 refrigerant







## **Air Conditioning | Product Information**

R32 Large Capacity Ceiling Concealed Ducted System Power Inverter Heat Pump (Three Phase)









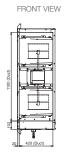


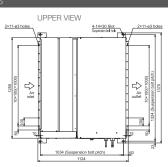
PEA-M INDOOR UNITS		PEA-M200LA	PEA-M250LA
CAPACITY (kW)	Heating (nominal)	22.4 (7.1-25.0)	27.0 (7.3-31.0)
	Cooling (nominal)	19.0 (9.2-22.4)	22.0 (9.9-27.0)
	Heating (UK)	16.8 (5.3-18.8)	20.3 (5.5-23.3)
	Cooling (UK)	16.5 (8.0-19.5)	19.1 (8.6-23.5)
SHF (nominal)		0.80	0.79
COP / EER (nominal)		3.50 / 3.30	3.40 / 3.05
SCOP (ηsh) / SEER (ηsc) (BS EN14825)		3.61 (141.5%) / 5.87 (231.9%)	3.57 (139.7%) / 5.41 (213.3%)
AIRFLOW (I/s) (150Pa)	Lo-Mi-Hi	700-850-1000	750-917-1083
PIPE SIZE mm (in)	Gas	28.58 (1 1/8")	28.58 (1 1/8")
	Liquid	9.52 (3/8")	12.7 (1/2")
EXTERNAL STATIC PRESSURE (Pa)		60 / 75 / 100 / 150 / 200	60 / 75 / 100 / 150 / 200
SOUND PRESSURE LEVEL (dBA) (60Pa)	Lo-Mi-Hi	35 - 40 - 43	38 - 43 - 47
SOUND POWER LEVEL (dBA) (60Pa)	Lo-Mi-Hi	63 - 64 - 64	67 - 67 - 68
DIMENSIONS (mm)	Width x Depth x Height	1370 x 1120 x 470	1370 x 1120 x 470
WEIGHT (kg)		87	87
ELECTRICAL SUPPLY		220-240V, 50Hz	220-240V, 50Hz
PHASE		Single	Single
POWER INPUT (kW)		0.35	0.53
RUNNING CURRENT (A) [MAX]		3.1	3.4
FUSE RATING (BS88) - HRC (A)		6	6
MAINS CABLE No. Cores		3	3
INTERCONNECTING CABLE	No. Cores	3	3
WIRED REMOTE CONTROLLER REFERENCE		PAR-40MAA	PAR-40MAA

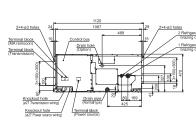
WINED HEMOTE CONTROLLER THE ENERGE		I AIT TOWNA	I AIT TOWAN	
PUZ-ZM OUTDOOR UNITS		PUZ-ZM200YKA	PUZ-ZM250YKA	
SOUND PRESSURE LEVEL (dBA)	Heating/Cooling	62 / 59	62 / 59	
WEIGHT (kg)		137	138	
DIMENSIONS (mm)	Width x Depth x Height	1050 x 330+40 x 1338	1050 x 330+40 x 1338	
PIPE SIZE mm (in)	Gas	28.58 (1 1/8")	28.58 (1 1/8")	
	Liquid	9.52 (3/8")	12.7 (1/2")	
ELECTRICAL SUPPLY		380-415v, 50Hz	380-415v, 50Hz	
PHASE		Three	Three	
SYSTEM POWER INPUT (kW)	Heating/Cooling (nominal)	6.40 / 5.76	7.94 / 7.21	
	Heating/Cooling (UK)	5.18 / 4.89	6.43 / 6.13	
STARTING CURRENT (A)		5	5	
SYSTEM RUNNING CURRENT (A)	Heating/Cooling [MAX]	9.57 / 8.58 [22.5]	13.3 / 11.6 [22.5]	
FUSE RATING (BS88) - HRC (A)		25	25	
MAINS CABLE No. CORES		5	5	
MAX PIPE LENGTH (m)		100	100	
MAX HEIGHT DIFFERENCE (m)		30	30	
CHARGE REFRIGERANT (kg) / CO <sub>2</sub> EQUIVALE	NT (t) R32 (GWP 675) - 30m	6.3 / 4.25	6.8 / 4.59	
MAX ADDITIONAL REFRIGERANT (kg) / CO <sub>2</sub> EQUIVALENT (t) R32 (GWP 675)		2.9 / 1.96	2.4 / 1.62	

SIDE VIEW

## PEA-M DIMENSIONS







connection rant piping(g connection	(86 <u>)</u>			
	Model	①Gas pipe	②Liquid pipe	③ Drain hose
	PEA-M200LA	ø25.4	ø9.52	Drain hose 32mm <flexible joint=""> <accessory></accessory></flexible>
	PEA-M250LA	Ø25.4	ø12.7	



Telephone: 01707 282880 email: air.conditioning@meuk.mee.com les.mitsubishielectric.co.uk



Mitsubishi Electric Living Environmental Systems UK



Mitsubishi Electric Cooling and Heating UK



mitsubishielectricuk\_les



Mitsubishi Electric Livina



thehub.mitsubishielectric.co.uk

UNITED KINGDOM Mitsubishi Electric Europe Living Environment Systems Division, Travellers Lane, Hatfield, Hertfordshire, AL10 8XB, England. Telephone: 01707 282880 Fax: 01707 278881 IRELAND Mitsubishi Electric Europe, Westgate Business Park, Ballymount, Dublin 24, Ireland. Telephone: (01) 419 8800 Fax: (01) 419 8890 International code: (003531)

Country of origin: United Kingdom - Japan - Thailand - Malaysia. @Mitsubishi Electric Europe 2021. Mitsubishi and Mitsubishi Electric are trademarks of Mitsubishi Electric Europe B.V. The company reserves the right to make any variation in technical specification to the equipment described, or to withdraw or replace products without prior notification or public announcement. Mitsubishi Electric is constantly developing and improving its products. All descriptions, illustrations, drawings and specifications in this publication present only general particulars and shall not form part of any contract. All goods are supplied subject to the Company's General Conditions of Sale, a copy of which is available on request. Third-party product and brand names may be trademarks or registered trademarks of their respective owners.

Note: The fuse rating is for guidance only. Please refer to the relevant databook for detailed specification. It is the responsibility of a qualified electrician/electrical engineer to select the correct cable size and fuse rating based on current regulation and site specific conditions. Mitsubishi Electric's air conditioning equipment and heat pump systems contain a fluorinated greenhouse gas, R410A (GWP-2088), R32 (GWP-675), R407C (GWP-1774), R134a (GWP-1430), R513A (GWP-631), R454B (GWP-631), R454B (GWP-1470), or R1234y (GWP-7) or R1234y (GWP-7) or R1234y (GWP-7) or R1234y (GWP-1300).

R32 (GWP-650), R407C (GWP-1650) or R134a (GWP-1300).

Effective as of March 2021









